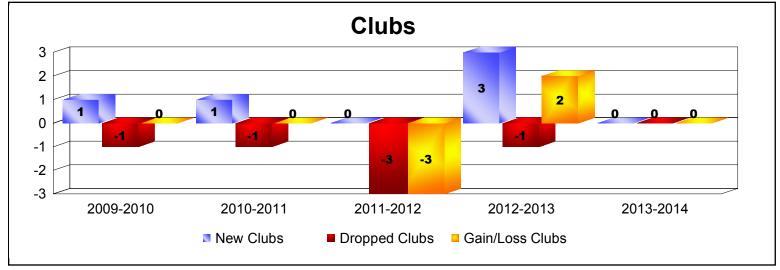
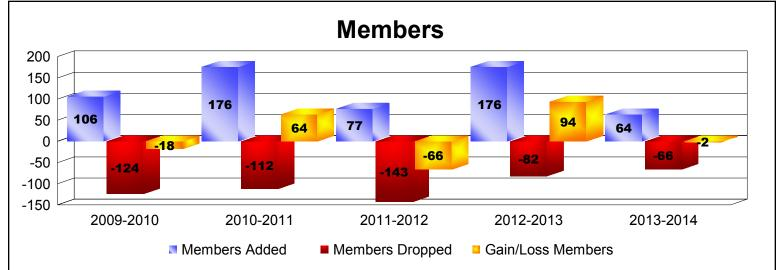
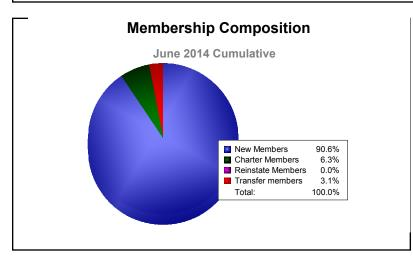
District 128

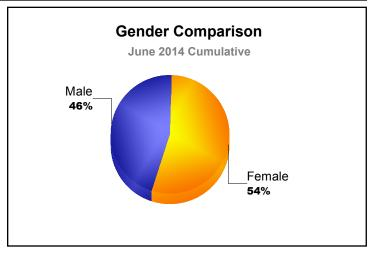
As of June 2014 Cumulative

Year	New Clubs	Dropped Clubs	Gain/ Loss Clubs	New Members	Charter Members	Reinstate Members	Transfer Members	Total Member Added	Total Members Dropped	Gain/ Loss Members
2009-2010	1	-1	0	56	31	15	4	106	-124	-18
2010-2011	1	-1	0	92	37	44	3	176	-112	64
2011-2012	0	-3	-3	48	0	29	0	77	-143	-66
2012-2013	3	-1	2	55	93	27	1	176	-82	94
2013-2014	0	0	0	58	4	0	2	64	-66	-2
Average	1	-1	0	62	33	23	2	120	-105	14









MBR0065 Page 1 of 1 9/2/2014 12:31:47PM